


Basic Little Yin Yang


Free Cross Stitch Pattern


from Loretta Oliver at

Stitching the Night Away



http://www.stitchingthenightaway.com





Grid Size: 28w X 28h

You can use any color or combination of colors for this ornament, black and white being the obvious choice. You can fill in the white areas or leave them empty, your preference. It's a great way to use up all those little bits of leftover floss ⁽ⁱ⁾

Want to figure out how big your fabric needs to be to stitch this piece?

 \rightarrow <u>Click here to use our handy fabric calculator.</u>

Need fabric and floss to stitch this piece?

 \rightarrow <u>Click here to get all the cross stitch supplies you need.</u>

Want to be updated when we add new free cross stitch patterns?

 \rightarrow <u>Visit our site and subscribe to receive updates via email.</u>

This is a FREE cross stitch pattern and you are free to share it with a friend.

In fact, I actually encourage you to do so. You can attach this PDF to an email and send it, you can print the file out and take copies to your friends at stitch night, or you can simply give friends the link in your address bar so they can download a copy for themselves.

Note to shop owners: If you would like multiple copies of any of the free cross stitch patterns available at Stitching the Night Away I would be happy to handle the print run for you. Please send an email to <u>loretta@stitchingthenightaway.com</u> with your request and I can have a package sent to your address. Include in your email which pattern you would like, your snail mail address, and the best way for me to reach you.

Happy Stitching!

Kind regards,




Loretta Oliver

You Might Also Enjoy.....



Signs of the Zodiac by Stoney Creek

Castles by the Sea by TW Designworks



<u>Jiffy Treefrog Trio</u> by Dimensions Inc.